



Data Sheet AOM-5024L-HD-R

PUI Audio's all-new **HD Series** microphones use premium-grade FETs and diaphragms for high sensitivity and superior signal-to-noise ratio. Each microphone features GSM buzz-blocking capacitors. Upgrade the ECM microphone that you use today with a PUI Audio **HD Series** microphone.

The 9.7mm diameter **AOM-5024L-HD-R** is designed for extreme fidelity in even the quietest settings from 20 Hz to 20 kHz.

#### Features:

- 9.7mm diameter
- 5mm height
- -24 dB sensitivity
- 80 dB signal-to-noise ratio
- True 20 Hz to 20 kHz performance

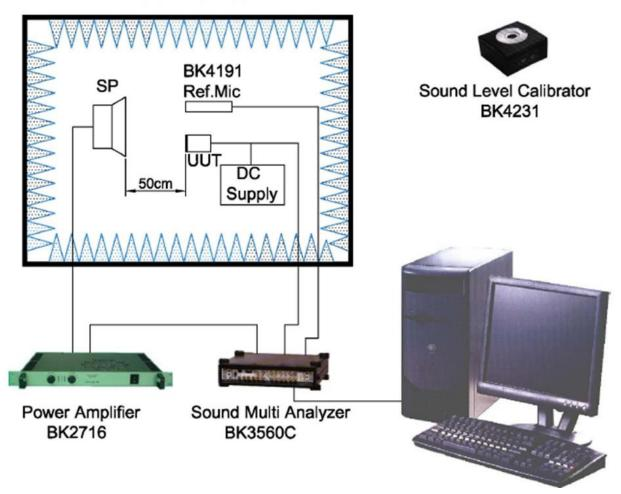
# **Specifications**

Parameters	Values	Units
Sensitivity (1 kHz @ 50cm)		
0 dB=1V/Pa	-24 ±3	dB
Rated Voltage	3	VDC
Output Impedance (@ 1 kHz)	2.2	kΩ
Current consumption		
(3VS with 2.2 k $\Omega$ RL)	500	μΑ
Signal-to-Noise Ratio		
(1kHz, 94 dB input, A-weighted)	80	dB
Decreasing Voltage (3VS to 2VS)	-3	dB
Frequency Range	20 ~ 20,000	Hz
Operating Voltage Range	1 ~ 10	VDC
Maximum SPL Input (THD<3%)	110	dB
Directivity	Omni-directional	-

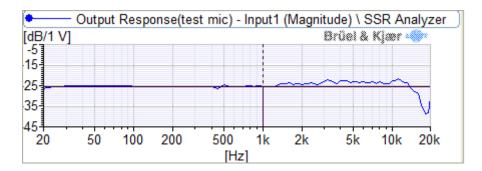
## **Specifications (continued)**

Operating Temperature	-40 ~ +85	°C
Storage Temperature	-30 ∼ +70	°C
Weight	<0.3	Grams

#### Measurement Method (in Anechoic Chamber)



Typical Frequency Response (measured at 50cm with 3V input and 94 dB source)



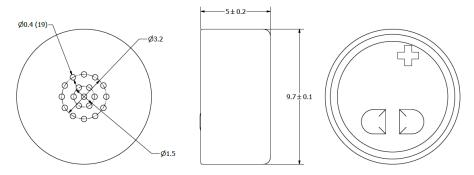
PUI Audio, Inc. A Projects Unlimited Company, 3541 Stop Eight Road, Dayton, OH 45414 Tel: (937) 415-5901 Fax: (937) 415-5925

## **Reliability Testing**

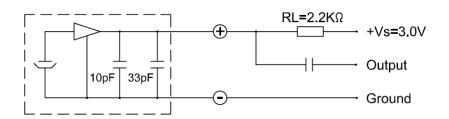
Type of Test	Test Specifications	
High Temperature Test	200 hours at +70°C ± 3°C followed by two hours in normal room temperature	
Low Temperature Test	200 hours at -25°C ± 3°C followed by two hours in normal room temperature	
Humidity Test	200 hours at +40°C ± 3°C with relative humidity at 90% to 95% followed by 2 hours in normal room temperature	
Temperature Cycle Testing	30 minutes at -25°C, 10 minutes at 20°C, 30 minutes at +70°C, 10 minutes at 20°C for five cycles, followed by 2 hours in normal room temperature	
Vibration Test	10 to 55 Hz for 1 minute with 1.52mm distance, followed by a two hour 3 axis test in packaging	
Drop Test	Drop microphones in packaging onto concrete floor from 1 meter height in each of 3 axis	
ESD Test (according to IEC 6100)	<ol> <li>Contact discharge - Discharge 6000 VDC from capacitor into microphone output through 330Ω resistor ten times.</li> <li>Air discharge - Discharge 8000 VDC into sound hole of the microphone ten times.</li> </ol>	

After each test, the speaker's SPL shall be ±3 dB of the original SPL

## **Dimensions**



## **Recommended Drive Circuit**



## **Microphone Handling Precautions**

High temperature and/or static electricity may damage microphones. To ensure careful handling, we suggest following these precautions:

- Ensure the power rating of the soldering iron is below 90 watts
- The temperature of the soldering iron must be limited to 360°C ±10°C (680°F ±50°F)
- Soldering duration for each terminal shall be at or under 2 seconds
- If practical, use a metal fixture to hold the microphone in-place and to act as a heatsink. A fixture should have appropriate diameter holes drilled through the entire fixture to prevent pressure from being placed on the diaphragm (as below)



## **Packaging**

	Drawing	Qty (pcs.)	Size(mm) L×W×H	Material
Packing	7 100	100	100×100×6.5	Paper
Middle Package	37/5 120	10000 (100×100)	375×120×265	Paper
Outer Package	398 275	20000 (2×10000)	396×275×295	Paper

This document contains data proprietary to PUI Audio Inc. Any use or reproduction, in any form, without prior written permission of PUI Audio Inc. is prohibited.

©2017, PUI Audio Inc.

**Specifications Revisions** 

Revision	Description	Date
-	Released from Engineering	6/6/2017

#### Note:

- 1. Unless otherwise specified:
  - A. All dimensions are in millimeters.
  - B. Default tolerances are  $\pm 0.5$ mm and angles are  $\pm 3^{\circ}$ .
- 2. Specifications subject to change or withdrawal without notice.
- $3. \quad \text{This part is RoHS 2011/65/EU Compliant.} \\$